


Technical Data Sheet

MicroBubble™ Arrays

SiMPore Microbubble™ Arrays are formed using a proprietary Gas Expansion Molding (GEM™) process which creates arrays of hemispherical microcavities within a silicone substrate layer. This unique microenvironment is ideally suited for single-cell culture and assays, organoid cultivation, and a range of other cell and tissue culture applications when integrated into a range of consumables including multiwell plates and chambered slides.



MicroBubble™ Array Dimensions (Typical Values)


Part Number	Cavity Opening Diameter (µm)	Cavity Diameter (µm)	Cavity Pitch (µm)	MB Layer Thickness (mm)	Cavities / cm²
MB50	50 ± 5 (49 ± 2)	100 ± 25 (120 ± 3.3)	200 ± 20 (192 ± 2)	0.8 – 1.4	4,400 (4,400)
MB100	100 ± 10	200 ± 50	400 ± 40	T 0.8 – 1.4	1,100
	(*) S	(*)	(*)	T (*)	(1,100) S
MB200	200 ± 20	400 ± 100	800 ± 80	0.8 – 1.4	250
	(188 ± 7)	(496 ± 8)	(794 ± 11)	(1.4)	(250)

^{*}Values not yet established

MicroBubble[™] Array Cultureware Properties

Product Format	Culture Area / Well (µm)	Recommended Well Volume (mL)	Wetted Materials	Max Focal Length (mm)	Vented Lid
Chamber Slide: 2-Well	4.0 cm ²	2	Polystyrene, PDMS	2.5	Yes
Chamber Slide: 4-Well	1.7 cm ²	1	Polystyrene, PDMS	2.5	Yes
Multiwell plate: 6-Well	9.6 cm ²	3	Polystyrene, PDMS	1.5	Yes
Multiwell plate: 12-Well	3.8 cm ²	2	Polystyrene, PDMS	1.5	Yes
Dish: 35mm	8.8 cm ²	3	Polystyrene, PDMS	1.5	Yes
Dish: 60mm	20.8 cm ²	5	Polystyrene, PDMS	1.5	Yes



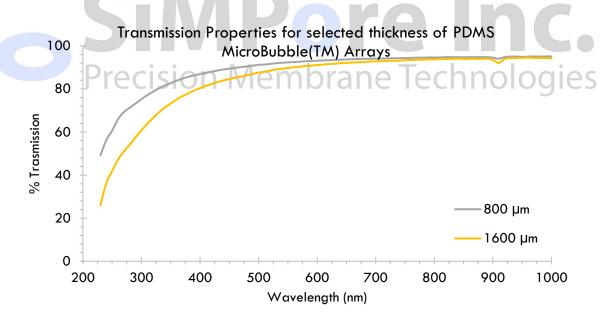


MB Array Material Properties


Property	Test method	Typical value	Specification
Color	Visual Inspection	Transparent	-
Surface Wettability	Inspection ¹	Hydrophobic ²	-
Thickness (mm)	Inspection ¹	1.5	0.8-1.6
Density (g/cm^3)	Vendor Provided ¹	1.07	-
Durometer, Shore A	ASTM D22401	50	40-60
Compression Set (%)	ASTM D3951	<35	-
Tensile Strength (mPa)	ASTM D4121	7.17	> 4.8
Elongation (%)	ASTM D412 ¹	140	> 100
Tear Resistance (kN/m)	ASTM D6241	2.6	> 70

¹ Utilizes internally derived and vendor provided material data

² Sessile water contact angle >100°







Nidus Microbubble Array™ Products

Part No.	Part Name	Pack Size	Price
MB50-2W-001	MicroBubble Array™ 2-Well Chamber Slide (50-micron, Untreated, Non-sterilized)	(5) units	\$250.00
MB100-2W-001	MicroBubble Array [™] 2-Well Chamber Slide (100-micron, Untreated, Non-sterilized)	(5) units	\$250.00
MB200-2W-001	MicroBubble Array [™] 2-Well Chamber Slide (200-micron, Untreated, Non-sterilized)	(5) units	\$250.00
MB50-4W-001	MicroBubble Array [™] 4-Well Chamber Slide (50-micron, Untreated, Non-sterilized)	(5) units	\$250.00
MB100-4W-001	MicroBubble Array [™] 4-Well Chamber Slide (100-micron, Untreated, Non-sterilized)	(5) units	\$250.00
MB200-4W-001	MicroBubble Array [™] 4-Well Chamber Slide (200-micron, Untreated, Non-sterilized)	(5) units	\$250.00
MB50-6P-001	MicroBubble Array [™] 6-Well Plate (50-micron, Untreated, Non-sterilized)	(5) units	\$325.00
MB100-12P-001	MicroBubble Array™ 12-Well Plate (100-micron, Untreated, Non-sterilized)	(5) units	\$325.00
MB50-35D-001	MicroBubble Array [™] 35 mm dish (50-micron, Untreated, Non-sterilized)	(5) units	\$210.00
MB50-60D-001	MicroBubble Array [™] 60 mm dish (50-micron, Untreated, Non-sterilized)	(5) units	\$225.00

Disclaimer

The information provided in this Technical Data Sheet (TDS) is for informational purposes only, and does not constitute any warranty, expressed nor implied, guaranteeing product attributes, suitability for any application, nor any results with use of the product. These products are intended for research-use only applications. Suitability for any application or purpose rest solely with the end-user.

Gas Expansion Molding (GEMTM), MicroBubbleTM Arrays, the Nidus MB technologies logo, and other marks and branding are the property of Nidus MB Technologies (Rochester, NY) and are used by SiMPore Inc. under agreement.

Applicable U.S. Patents #9,457,497 and #9,346,197